

UBAM - EM RESPONSIBLE CORPORATE BOND



Monthly Institutional Factsheet | | 29.02.2024

Marketing Communication for Professional Investors in Switzerland or Professional Investors as defined by the relevant laws, Fund classification under the Sustainable Financial Disclosure Regulation (SFDR): Article 8

PERFORMANCE & KEY METRICS

PERFORMANCE				
	Fund ¹	Index ²		
February 2024	0.48%	0.67%		
YTD	0.61%	1.25%		
1Y	8.80%	8.63%		
3Y	-8.33%	-3.50%		
5Y	6.75%	14.10%		
10Y	-	-		
Since inception*	8.05%	18.32%		
2023	7.53%	8.53%		

^{*}Inception date : 28.02.2018

2022

2021

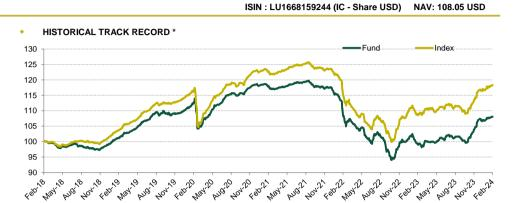
Past performance is not a guide to current or future results. See the disclaimer at the end of this document.

-15.10%

-0.70%

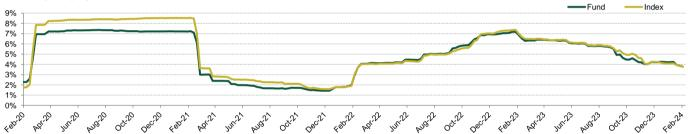
-12.92%

0.53%



* rebased at 100

1 YEAR-ROLLING VOLATILITY



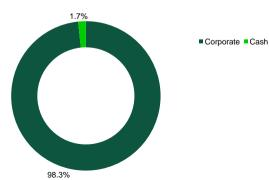
KEY METRICS

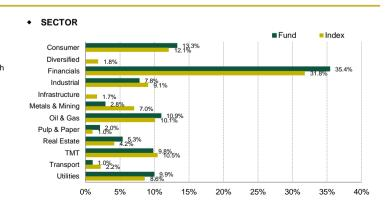
	Fund ¹	Index ²
Annualised Volatility** (%)	5.14	5.49
Annualised Tracking Error** (%)	1.59	
Sharpe Ratio** (%)	-0.16	0.10
Yield to Worst (%)	7.02	6.94
Running Yield (%)	6.16	
Active Share	92.28	

	Fund 1	Index ²
Modified Duration	4.33	4.14
Average Coupon (%)	5.81	4.76
Average Rating	BB+	BBB-
Average Life, in year	5.92	6.18
Number of EM issuers	69	450
AUM (USD Mn)	75.15	-

PORTFOLIO BREAKDOWNS







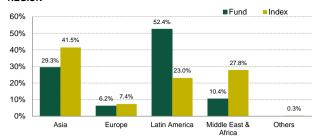
^{**}Statistics computed over the last 5 years

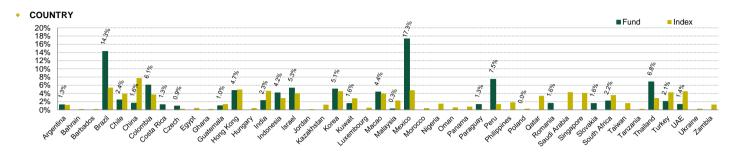
Source: UBP; data as at 29.02.2024

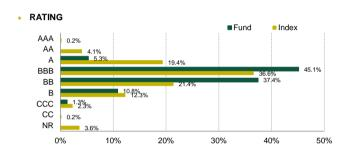
¹ Based on UBAM - EM Responsible Corporate Bond IC-Share net of fees, USD, ISIN: LU1668159244

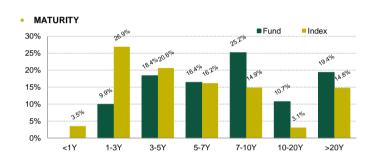
² The index is the JPM CEMBI Diversified from 08.06.2020, provided for information purposes only. (Prior:JPM CEMBI Diversified Investment Grade). The performance presented includes the past performance of the former index from 28.02.2018 until 08.06.2020. The investment objective does not aim to replicate the index.

REGION









Source: UBP; data as at 29.02.2024

Issuer Type and credit rating breakdowns are based on the full portfolio holdings. Sector, Region, Country and Maturity breakdowns are based on EM holdings only. The index is the JPM CEMBI Diversified, provided for information purposes only. The investment objective does not aim to replicate the index.

TOP 10 HOLDINGS*

Name	Weight (%)	Coupon (%)	Currency	Maturity	Rating	Country	Sector
BANCO MERCANTIL DEL NORTE SA NC10 RegS	2.46	6.63	USD	31/12/2079	BB	Mexico	Financials
NETWORK I2I LTD RegS	2.29	5.65	USD	31/12/2079	BB	India	TMT
BANGKOK BANK PUBLIC CO LTD (HONG K MTN RegS	2.11	3.73	USD	25/09/2034	BBB-	Thailand	Financials
BANK LEUMI LE ISRAEL BM	2.10	7.13	USD	18/07/2033	BBB	Israel	Financials
COCA-COLA ICECEK AS RegS	2.07	4.50	USD	20/01/2029	BBB-	Turkey	Consumer
ORAZUL ENERGY EGENOR S. EN C. POR RegS	2.05	5.63	USD	28/04/2027	BB	Peru	Utilities
CSN RESOURCES SA RegS	2.05	8.88	USD	05/12/2030	BB	Brazil	Metals & Mining
KLABIN AUSTRIA GMBH RegS	2.04	5.75	USD	03/04/2029	BB+	Brazil	Pulp & Paper
CEMEX SAB DE CV RegS	2.02	9.13	USD	31/12/2079	В	Mexico	Industrial
CIBANCO SA IBM/PLA ADMIN INDU S DE RegS	1.99	4.96	USD	18/07/2029	BBB-	Mexico	Real Estate
, and the second							
Total	21.17						

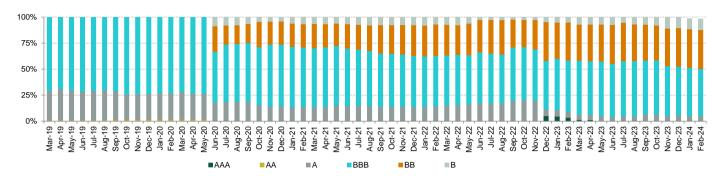
Source: UBP; data as at 29.02.2024

*Top 10 holdings are based on EM Holdings only.

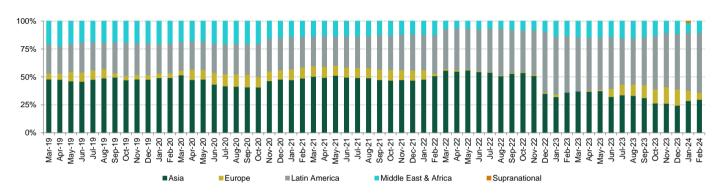
PORTFOLIO DATA

	Feb-24	Jan-24	Dec-23	Nov-23	Oct-23	Sep-23	Aug-23
Top 10 EM holdings weight	21.2%	21.3%	23.9%	24.5%	22.5%	21.6%	22.3%
Number of holdings	82	80	67	64	71	68	68
Yield to Worst	7.0%	7.0%	7.0%	7.5%	8.3%	7.6%	7.4%
Average Rating	BB+	BBB-	BBB-	BB+	BBB-	BBB	BBB-

PORTFOLIO CREDIT QUALITY



REGIONAL ALLOCATION



Source: UBP; data as at 29.02.2024

ESG SECTION

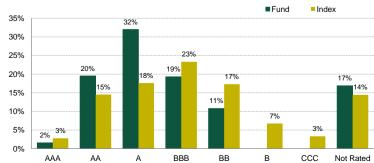
	Fund	Index
ESG Quality Score	6.1	5.3
Environmental	5.4	5.0
Social	5.4	5.2
Governance	4.7	4.4
ESG Rating	Α	BBB

Source: @2024 MSCI ESG Research LLC – Reproduced by permission; data as at 29.02.2024 ESG Quality Score /10

Weight Average Carbon Intensity*	322.7	561.5
Weighted Average Carbon Intensity Coverage	84.4%	85.6%
Weight Average GHG Intensity**	0.0	0.0
Weighted Average GHG Intensity Coverage	0.0%	0.0%

Source: @2024 MSCI ESG Research LLC - Reproduced by permission; data as at 29.02.2024

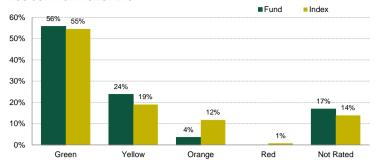
• ESG RATING



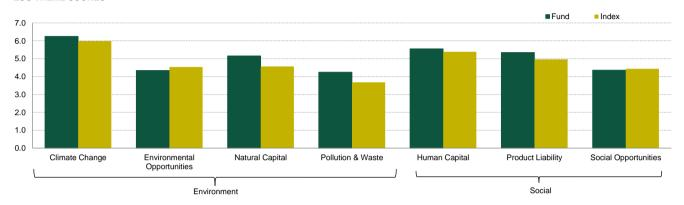
^{*(}tons CO2e/\$M Sales) - Corporate issuers

^{**(}tons CO2e/\$M GDP) - Sovereign issuers

ESG CONTROVERSIES EL AG



• ESG THEME SCORES



Source: @2024 MSCI ESG Research LLC - Reproduced by permission; data as at 29.02.2024

Although UBP SA's information providers, including without limitation, MSCI ESG Research LLC and its affiliates (the "ESG Parties"), obtain information from sources they consider reliable, none of the ESG Parties warrants or guarantees the originality, accuracy and/or completeness of any data herein. None of the ESG Parties makes any express or implied warranties of any kind, and the ESG Parties hereby expressly disclaim all warranties of merchantability and fitness for a particular purpose, with respect to any data herein. None of the ESG Parties shall have any liability for any errors or omissions in connection with any data herein. Further, without limiting any of the foregoing, in no event shall any of the ESG Parties have any liability for any direct, indirect, special, punitive, consequential or any other damages (including lost profits) even if notified of the possibility of such damages.

APPENDIX

ESG Rating

The ESG Rating is derived from ESG Quality Score. The score is mapped to a seven-letter scale: best (AAA) to worst (CCC). The ESG Quality Score is mapped to a Letter Rating as follows: [8.6,10] -> AAA; [7.1, 8.6] -> AA; [5.7, 7.1] -> A; [4.3, 5.7] -> BBB; [2.9, 4.3] -> BB; [1.4, 2.9] -> B, [0; 1.4] -> CCC.

ESG Quality Score

The ESG Quality Score represents either the ESG Ratings Final Industry-Adjusted Score or Government Adjusted ESG Score of the issuer. ESG Ratings indicate how well an issuer manages its most material ESG risks relative to sector peers. Government Ratings indicates overall environmental, social, and governance (ESG) performance of a region. While the three underlying scores (Environmental, Social, Social

• Environmental Score

The ESG Environmental Score represents either the Intangible Value Assessment (IVA) Environmental Pillar Score or Government Rating Environmental Pillar Score of the issuer. The score indicates how well an issuer manages its environmental issues. Score ranges from 0-10. The Environmental Pillar Score represents the weighted average of all Key Issues that fall under the Environment Pillar.

Social Score

The ESG Social Score represents either the Intangible Value Assessment (IVA) Social Pillar Score or Government Rating Social Pillar Score of the issuer. The score indicates how well an issuer manages its social issues. Score ranges from 0-10. The Social Pillar Score represents the weighted average of all Key Issues that fall under the Social Pillar.

Governance Score

The ESG Governance Score represents either the Intangible Value Assessment (IVA) Governance Pillar Score or Government Rating Governance Pillar Score of the issuer. The score indicates how well an issuer manages its governance issues. Score ranges from 0-10. The Governance Pillar Score represents the weighted average of all Key Issues that fall under the Governance Pillar.

Name	UBAM - EM Responsible Corporate Bond	Applicable Management fee ¹	AC USD: 1.30% IC USD: 0.58% UC USD: 0.65%
Legal form	Sub-fund of UBAM, Luxembourg Domiciled SICAV, UCITS	Registered Countries ²	AT, CH, DE, DK, ES, FI, FR, IT, LU, NL, NO, SE, UK, SG,
Base Currency	USD	ISIN	AC USD LU1668157388 IC USD: LU1668159244 UC USD: LU1668160929
Currency Hedged Share Classes	AUD, CHF, EUR, GBP, SEK, SGD	Bloomberg Ticker	AC USD UBSHGAC LX
Cut-off time	13:00 (LU time)		IC USD: UBSHGIC LX
Inception date	28/02/2018	Investment Manager	Union Bancaire Privée, UBP SA
Minimum Investment	None	Depositary Bank	BNP Paribas S.A. Luxembourg Branch
Liquidity	Daily	Administrator	CACEIS Bank, Luxembourg Branch

¹ Main share classes mentioned. Other share classes are available. I: Institutional share class. U: RDR compliant share class. C: Capitalisation share class

DISCLAIMER

This is a marketing document and is intended for informational and/or marketing purposes only. It is intended to be used only by the person(s) to whom it was delivered. It may not be reproduced (in whole or in part) or delivered, given, sent or in any other way made accessible, to any other person without the prior written approval of Union Bancaire Privées, UBP SA or any entity of the UBP Group (UBP). This document telests the opinion of UBP as of the date of issue. This document is directed only as presentations, presented that the control of the control is distribution only to persons who are Professional Clients in Switzerland or Switzerland

UBP relies on information and data collected from third-party ESG data providers (the "ESG Parties"). Although UBP applies a proven process for selecting ESG Parties, this data may prove to be incorrect or incomplete. UBP's processes and proprietary ESG methodology may not necessarily appropriately capture ESG risks. Indeed, to date, data related to sustainability risks or PAIs are either not available or not yet systematically and fully disclosed by issuers, may be incomplete and may follow variou s differing methodologies. Most of the information on ESG factors is based on historical data that may not reflect the future ESG performance or risks of the investments.

Although UBP's ESG Parties obtain information from sources they consider reliable, none of the ESG Parties warrants or guarantees the originality, accuracy and/or completeness of any data herein. None of the ESG Parties makes any express or implied warranties of merchantability and fitness for a particular purpose, with respect to any data herein. None of the ESG Parties accept any liability for any data herein. Further, without limiting any of the foregoing, in no event shall any of the ESG Parties accept any liability for any direct, indirect,

Any subscriptions not based on the funds' latest prospectuses, KIDs or KIIDs (as appropriate), annual or semi-annual reports or other relevant legal documents (the "Funds' Legal Documents") shall not be acceptable. The KID is also available in the local language of each country where the share class is registered and available on UBP Website: https://www.ubp.com/en/funds.html. The Funds' Legal Documents may be obtained free of charge from Union Bancaire Privée, UBP SA, 96-98 rue du Rhône, PO. Box 1230, 1211 Geneva 1, Switzerland (UBP), from UBP Asset Management (Europe) S.A., 287-296 Loxembourg, Grand Duchy of Luxembourg, and from Union Bancaire Gestion Institutionnelle (France) SAS, 116 avenue des Champs-Elysées, 75008 Paris, France. The English version of the prospectus of the Fund as well as a summary of investor rights a sociated with an investment in the Fund are available on www.ubp.com. The fund's management company may decide to terminate or cause to terminate the arrangements made for the marketing of its collective investment undertakings in accordance with Article 93a of Directive 2009/65/EC. The Swiss representative and paying agent of the foreign funds mentioned herein is UBP. The Funds' Legal Documents may be obtained free of charge from UBP, as indicated above.

This content is being made available in the following countries:

Switzerland: UBP is authorised and regulated in Switzerland by the Swiss Financial Market Supervisory Authority (FINMA). The head office is Union Bancaire Privée, UBP SA, 96-98 rue du Rhône, P.O. Box 1320, 1211 Geneva 1, Switzerland.

United Kingdom: UBP is authorised in the United Kingdom by the Prudential Regulation Authority (PRA) and is subject to regulation by the Financial Conduct Authority (FCA) and limited regulation by the PRA

France: Sales and distribution are carried out by Union Bancaire Gestion Institutionnelle (France) SAS, a management company licensed by the French Autorité des Marchés Financiers, - licence n° AMF GP98041; 116, av. des Champs Elysées I 75008 Paris, France T +33 1 75 77 80 80 Fax +33 1 44 50 16 19 www.ubpamfrance.com

Luxembourg: through UBP Asset Management (Europe) S.A., a Management Company authorised under Chapter 15 of the Law of 17 December 2010 relating to undertakings for collective investment (the "2010 Law") and an Alternative Investment Fund Manager authorised under the Law of 12 July 2013 (the "AIFM Law"), which manages undertakings for collective investment subject to Part I of the 2010 law and other types of funds which quality as alternative investment funds. 287-289, route d/Arion P.O. Box 79 1150 Luxembourg T +352 228 007-1 F +352 228 007-1

Hong Kong: UBP Asset Management Asia Limited (CE No.: AOB278) is licensed with the Securities and Futures Commission to carry on Type 1 – Dealing in Securities, Type 4 – Advising on Securities and Type 9 – Asset Management regulated activities. The document is intended only for Institutional or Corporate Professional Investor and not for public distribution. The contents of this document have not been reviewed by the Securities and Futures Commission in Hong Kong, Investment Involves risks. Past performance is not indicative of future performance. Investors should refer to the fund persecutes for third refalls, including the product relatives and risk factors. The document is intended only for Institutional Professional Investor and for public distribution. The contents of this document and any attachments/links contained in this document are for general information only and are not advice. The information does not take into account your specific investment objectives in a single persecution of the professional advice. You should advice regarding the suitability of an investment product, taking into account your specific investment objectives, financial situation and investment needs and set of the professional advice. You should advice regarding the suitability of an investment product, taking into account your specific investment objectives, financial situation and investment needs the formation and investment needs the formation and investment needs the formation and investment investment objectives, financial situation and investment needs and provided in the formation of t

Singapore: This document is intended only for accredited investors and institutional investors as defined under the Securities and Futur es Act (Cap. 289 of Singapore) ("SFA"). Persons other than accredited investors or institutional investors as defined in the SFA) are not the intended recipients of this document and must not act upon or rely upon any of the information in this document. The financial products or services to which this material relates will only be made available to clients who are accredited investors or institutional investors and any other the SFA. This document has not been registered as a prospectus with the MAS. Accordingly, this document and any other document or material in connection with the offer or sale, or invitation for subscription or purchase, of this product may not be circulated or distributed, nor may the product be offered or sold, or be made the subject of an invitation for subscription or purchase, whether directly or indirectly, to persons in Singapore other than (i) to institutional investors under Section 274 or 304 of the Securities and Futures Act (Cap. 289) of Singapore ("SFA"), (ii) to relevant persons pursuant to a Section 275 (1) or 305(1) or 305(2) of the SFA, or (iii) otherwise pursuant to, and in accordance with the conditions of, any other applicable provision of the SFA. This advertisement has not been reviewed by the Monetary Authority of Singapore

² We remind you that depending on the country, certain share classes may or may not be registered. Please inform yourself about them before any subscription. Subscriptions to shares of the Fund can only be made on the basis of the current Key Investor Information Document (KIID), the full prospectus of the Fund, accompanied by the latest available audited annual report and the latest semi-annual report, if published thereafter and available from the fund's headquarters, the general distributor (Union Bancaire Privée, UBP SA, Geneva), or from the local representative for their country